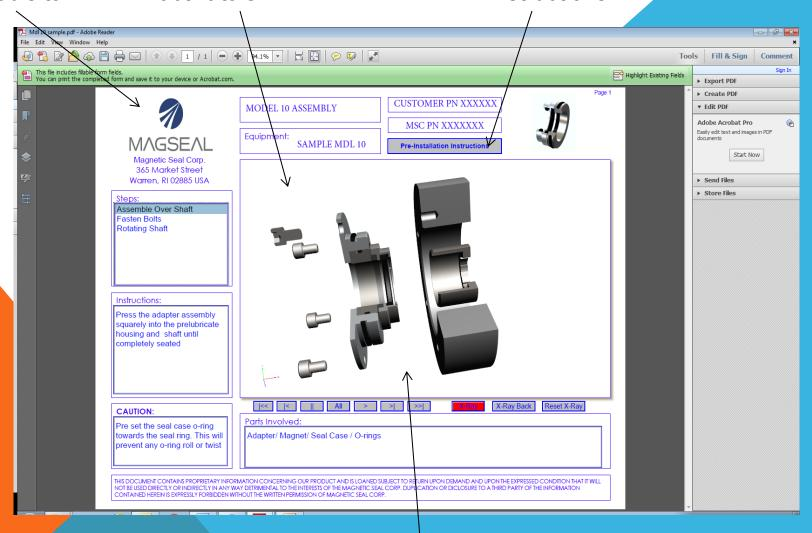


3D PDF BASIC GUIDE FOR USAGE

Click links to web site

Click in area to activate 3D PDF

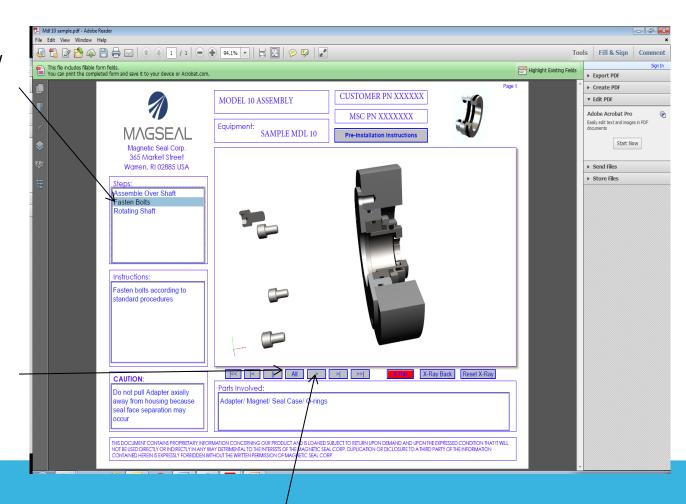
Click to open 2D PDF instructions



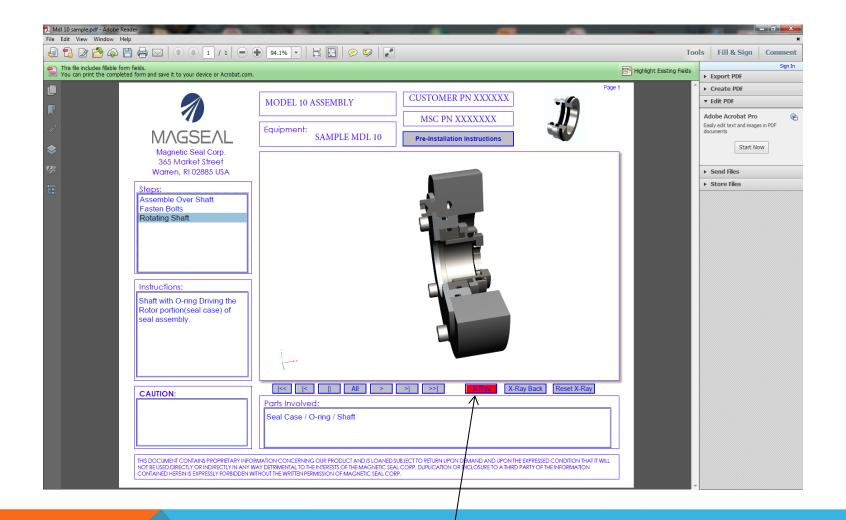
After activated you have 3D options with your mouse to zoom/ rotate /hide with x-ray buttons etc.

Each Step selected (highlighted) will show individual instructions/cautions and parts involved.

By clicking "All", the entire Magseal Assembly will be shown, but this does not give enough time to read instructions.



Clicking the play button (>) will show the selected individual step in motion and allows time to read all fields.



Clicking the "X-Ray" button and placing the cursor over a specific part makes the part transparent. Clicking the part will make it disappear. Clicking the "Reset X-Ray" button will undo any changes.